

# Jilly linear – The versatile light for modern work

# An independent design for efficient and ergonomic light in offices

Jilly pendant luminaires specialise in particularly efficient, standard-compliant lighting for office work-places. As a pendant luminaire, Jilly offers complete freedom to arrange luminaires flexibly and at optimum height in the room. The elegant, flat housing and striking anti-glare louvres set Jilly apart from conventional office luminaires. Jilly's lighting technology combines a highly efficient lens system with an anti-dazzle louvre for visual comfort and luminous efficacy at

the same high level. Optionally, an integrated uplight provides diffuse upward light. In the tunable white version, Jilly also supports dynamic lighting concepts which bring the rhythm of daylight into the office.



# Jilly linear Pendant luminaires



Structure and characteristics
The features described here are typical of products in this range. Special versions may offer additional or varying features. A comprehensive description of the features of individual products can be found on our website.

### 1 ERCO lens system

- Made of optical polymer Light distributions: extra wide flood

### 2 ERCO LED-module

Mid-power LEDs: warm white (2700K or 3000K), neutral white (3500K or 4000K) and tunable white (3000-6000K)

# 3 Anti-dazzle louvre (light emission

below)
Polymer, black lacquered or aluminium vaporised, silver, mirror-

# **Diffuser (light emission upwards)** Polymer, textured

- 4 HousingWhite (RAL9002)Aluminium profile/polymer, powder-

5 Control gearSwitchable or DALI dimmable

- 6 SuspensionsWire suspension with 1-point ceiling fixing and rapid wire connector for
- height compensation Ceiling fixture with canopy: metal/ polymer, white

### Variants on request

- Anti-glare louvre: gold matt, silver matt, champagne matt or copper matt-coated and other colours
   Housing: 10,000 further colours
  Please contact your ERCO consultant.



Design and application: www.erco.com/jilly-linear-pendant


### Jilly linear Pendant luminaires



**Suitable for office workstations** ERCO develops luminaires with the specifications of good glare control and high visual comfort. UGR values are used as support for purely norm-referenced lighting. With downlights though this should not be carried out using 'blanket' val-ues, but should be implemented according to the individual arrangement of luminaires in the room.

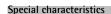


Tunable white technology
Just as the colour temperature outdoors changes continuously during the day, the colour temperature of indirect lighting can be adjusted indoors to e.g. support lighting concepts for Human Centric Lighting.



Louvres for efficient visual comfort A louvre is designed to restrict the

view into the luminaire, achieving efficient visual comfort with an emission angle of 90°. An antiglare louvre available in black or silver enables the luminaire to blend with the material and colour of the ceiling.



For office workstation lighting from UGR 13.8



Tunable white



Improved visual comfort



ERCO mid-power LEDs



Efficient lens system





Different light colours



Excellent thermal manage-

 ${\sf EMC}\text{-}{\sf optimised}$ 



Switchable

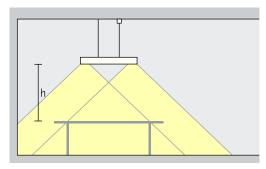
DALI

DALI dimmable



### Jilly linear Pendant luminaires – Luminaire arrangement

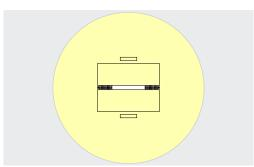
Pendant downlights Extra wide flood



**General lighting**To achieve a high level of uniformity and good facial recognition when illuminating single workstations, Jilly pendant luminaires with extra wide flood light distribution should be suspended at a height (h) of approx. 1.2m above the desk plane.

Arrangement: h = 1,2

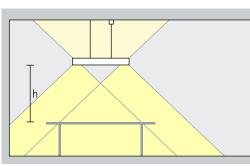
Application area: illumination of desks, counters and conference tables



Jilly pendant luminaires with extra wide flood light distribution produce superb uniformity when arranged centrally above the table.

# Pendant downlights direct/indir-

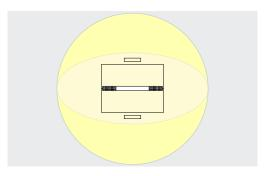
Extra wide flood



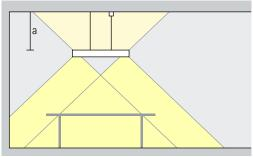
**General lighting**To achieve a high level of uniformity and good facial recognition when illuminating single workstations, Jilly pendant luminaires with extra wide flood light distribution should be suspended at a height (h) of approx. 1.2m above the desk

Arrangement: h = 1.2

Application area: illumination of desks, counters and conference tables



Jilly pendant luminaires with extra wide flood light distribution produce superb uniformity when arranged centrally above the table.



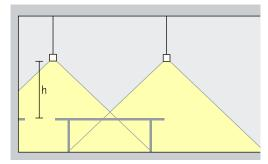
Indirect lighting on bright ceilings increases the visual comfort due to diffusely reflected light. The room also appears to be higher. The luminaire should be suspended from a height of at least 0.5m.

Arrangement: a ≥ 0.5m

# Jilly linear Pendant luminaires - Luminaire arrangement

Pendant downlights oval wide flood

Oval wide flood

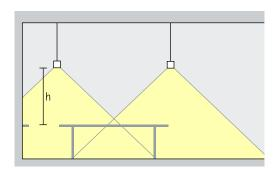


**General lighting**To achieve a high level of uniformity and good facial recognition when illuminating single workstations, Jilly pendant luminaires with oval wide flood light distribution should be suspended to the left and right of the desk at a height (h) of approx. 1.2m above the desk plane.

Arrangement: h = 1,2

Application area: illumination of desks arranged side by side and wide conference tables.

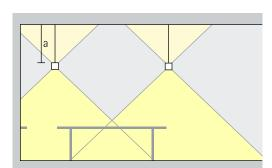
Pendant downlights oval wide flood direct/indirect Oval wide flood



**General lighting**To achieve a high level of uniformity and good facial recognition when illuminating single workstations, Jilly pendant luminaires with oval wide flood light distribution should be suspended to the left and right of the desk at a height (h) of approx. 1.2m above the desk

Arrangement: h = 1,2

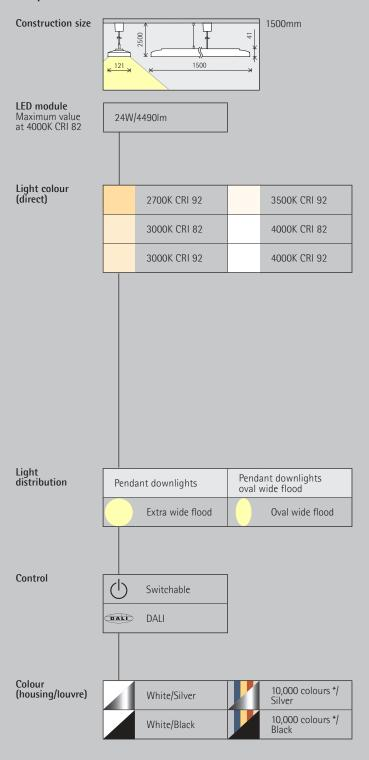
Application area: illumination of desks arranged side by side and wide conference tables.

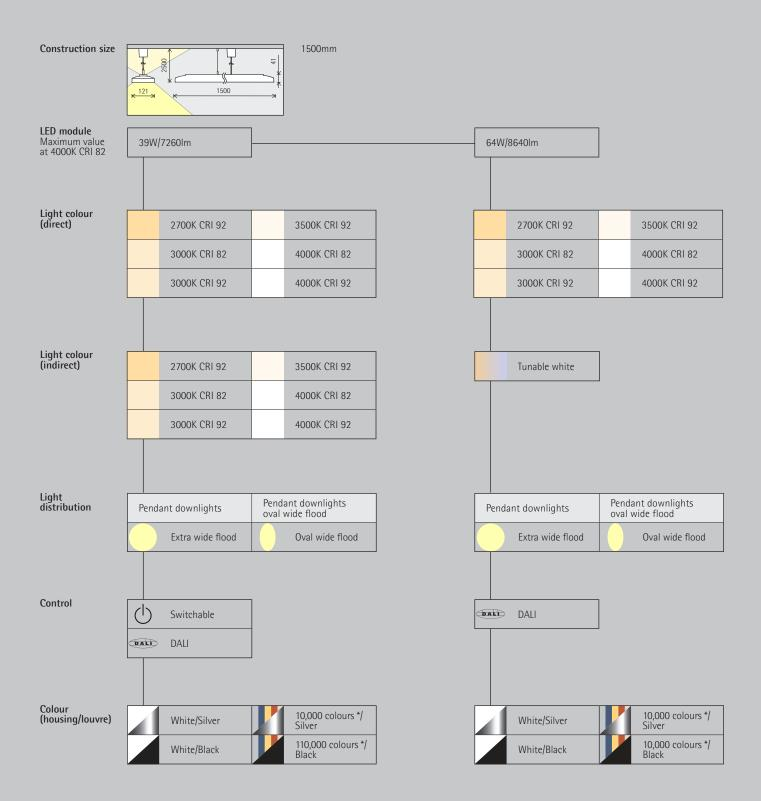


Indirect lighting on bright ceilings increases the visual comfort due to diffusely reflected light. The room also appears to be higher. The luminaire should be suspended from a height of at least 0.5m.

Arrangement: a ≥ 0.5m

# Jilly linear Pendant luminaires





Article numbers and planning data: www.erco.com/017796

Design and application: www.erco.com/jilly-linear-pendant



<sup>\*</sup> available on request

