





# Parscan New InTrack – Systematic diversity

The multifunctional spotlight system for museums and foyers with flush track adapter

with flush track adapter
The evolution of Parscan brings a broad technical platform for even more quality of light, design flexibility and digital connectivity. A new generation of Spherolit lenses projects the light onto the target plane – precisely, uniformly and with superior efficiency. Miniaturised technology enables maximum optical performance even from size XS. The elegant Intrack adapter disappears into the track and the support bracket integrates flush into the overall cylindrical shape:

a timeless, minimalist design for projects such as museums, foyers or sacred spaces. Parscan spotlights can be customised to suit the specific installation situation thanks to tool-free interchangeable lens units, a wide range of accessories and add-on control units.





Structure and characteristics
The features described here are typical of products in this range. Special versions may offer additional or varying features. A comprehensive description of the features of individual products can be found on our website.

# 1 ERCO lenses

- Made of optical polymer Spherolit lenses: narrow spot, spot, flood, wide flood, extra wide flood, oval flood, oval wide flood or wallwash
- Zoom lenses: zoom spot or zoom oval; continuously focusable Projection lenses: narrow framing or
- wide framing; continuously focus-

#### 2 Lens unit

- Rotatable through 360° Polymer, white or black
- Contour spotlights with framing attachment

#### 3 ERCO LED-module

- High-power LEDs: warm white (2700K or 3000K), neutral white (3500K or 4000K), tunable white (2700-7500K) or RGBW Collimating lens made of optical
- polymer

- 4 Housing and bracketWhite (RAL9002), black or silver
- Die cast zinc or cast aluminium, powder-coated Pivotable 0°-90°
- Bracket: cast aluminium/polymer; rotatable through 360° on adapter

- 5 Control gearOn-board Dim, Multi Dim, Multi Dim+On-board Dim, Casambi
- Bluetooth or Zigbee Multi Dim version: DALI dimmable, Push Dim or dimming with external
- dimmers (leading edge-/trailing edge-/ universal dimmer) possible On-board Dim version: rotary control for control of brightness on the luminaire
- 6 ERCO Intrack adapter, 3-circuit adapter or DALI adapter

Variants on request
- Housing: 10,000 further colours
Please contact your ERCO consultant.



Design and application: www.erco.com/parscan-intrack



Large lumen packages for very high illuminances

The attention of the viewer can be focused via contrasting accents. ERCO has high-performance luminaires with large lumen packages in its range for this purpose.



### Contour spotlights

Framing attachments enable a sharply defined light beam. In this way fascinating effects can be created with contour spotlights, where crisply illuminated pictures appear to illuminate from within.



# Zoom spotlights

The light beam diameter can be infinitely adjusted from spot (15°) to wide flood (65°) by simply turning the lens. Zoom spotlights are particularly suitable for illuminating areas with changing exhibits and merchandise.



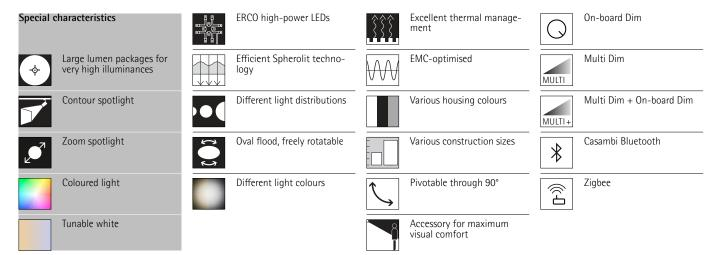
#### **RGBW luminaires**

Using coloured light, the environment can be designed and transformed with either subtle or dramatic contrasts. LEDs enable you to generate coloured light very efficiently and flexibly.



### Tunable white technology

Just as the colour temperature outdoors changes continuously during the day, the colour temperature of the lighting can be adjusted indoors to e.g. support lighting concepts for Human Centric Lighting.



# Parscan New InTrack for track 220-240V - Luminaire arrangement

**Spotlights** Narrow spot, Spot, Flood

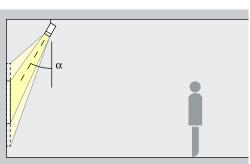


Accentuation

Works of art, merchandise and architectural details are effectively accentuated with Parscan. The ideal angle of tilt ( $\alpha$ ) for this is around 30°. The object is modelled without distorting the effect as a result of excessive shadowing. It also prevents shadows cast by the observer.

Arrangement:  $\alpha = 30^{\circ}$ 

Zoom spotlights Zoom spot, Zoom oval

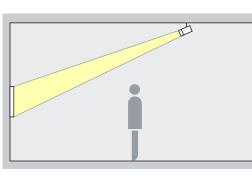


### Accentuation

Zoom spotlights feature a continuously adjustable beam angle. With the spot to wide flood zoom range, smaller works of art can be accentuated effectively at an inclination angle  $(\alpha)$  of approximately 30°. The oval zoom is suitable for linear works of art. The object is modelled without distorting the effect as a result of excessive shadowing. It also prevents shadows cast by the observer.

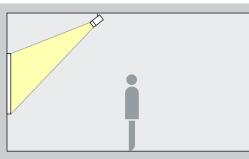
Arrangement:  $\alpha = 30^{\circ}$ 

Contour spotlights Narrow framing, Wide framing

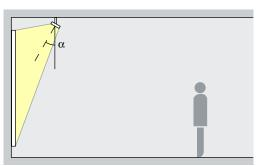


#### Projection

Contour spotlights generate freely adjustable, crisp-edged light beams. As a result fascinating effects can he created where pictures appear to illuminate from within. Select narrow framing to accurately illuminate small exhibits from a long distance and wide framing to accurately illuminate large exhibits from a short distance.



**Floodlights** Wide flood, Extra wide flood, Oval wide flood, Oval flood

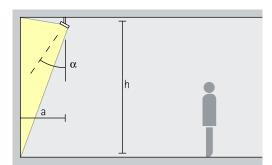


Washlighting The ideal angle of tilt ( $\alpha$ ) for floodlighting objects with a long, square shape, e.g. pictures, sculptures or merchandise displays, is around

Arrangement:  $\alpha = 30^{\circ}$ 

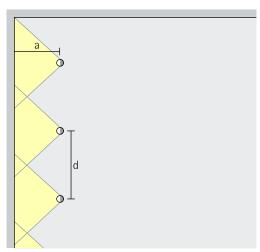
# Parscan New InTrack for track 220-240V - Luminaire arrangement

**Lens wallwashers** Wallwash



Wallwashing For uniform vertical lighting, the distance to the wall (a) of Parscan wallwashers should be around one third of the room height (h). This results in an angle of tilt ( $\alpha$ ) of approx. 35°.

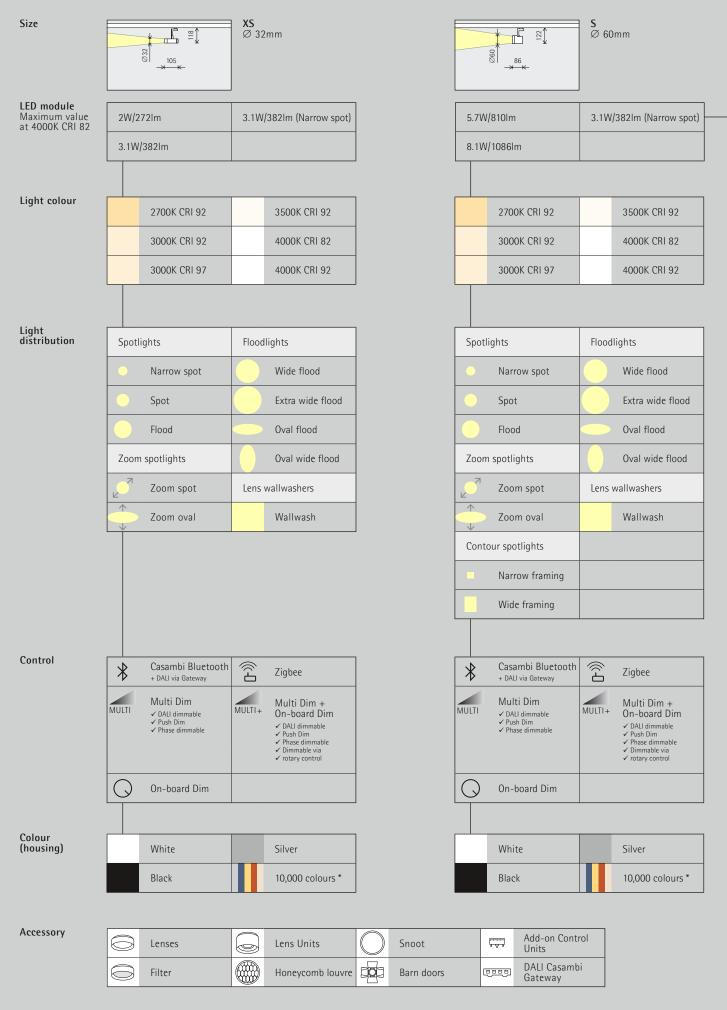
Arrangement: a = 1/3 x h or  $\alpha$  = 35°



For good longitudinal uniformity, the luminaire spacing (d) of Parscan wallwashers may be up to 1.2 times the distance to the wall (a).

Arrangement: d ≤ 1.2 x a

Optimal wall distances and luminaire spacing values for individual products are specified in the wallwasher tables at www.erco.com.






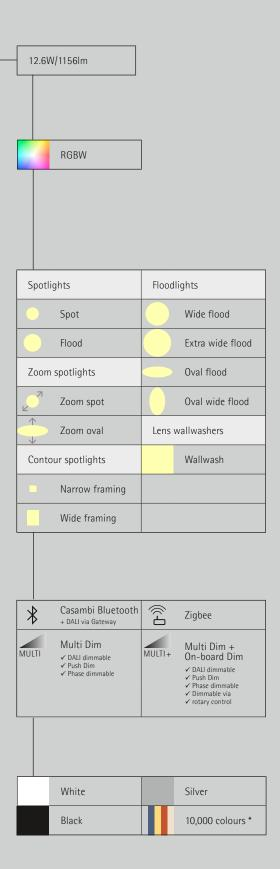
<sup>\*</sup> available on request

Article numbers and planning data: www.erco.com/020809

Design and application: www.erco.com/parscan-intrack







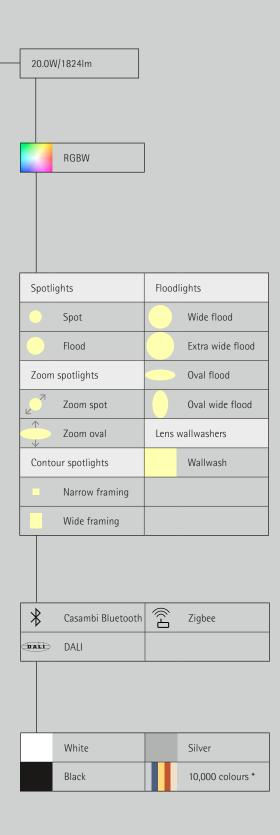
<sup>\*</sup> available on request

Article numbers and planning data: www.erco.com/020809

Design and application: www.erco.com/parscan-intrack







<sup>\*</sup> available on request

Article numbers and planning data: www.erco.com/020809

Design and application: www.erco.com/parscan-intrack





### Accessory

Lenses	Lens Units	Snoot
Filter	Honeycomb louvre	Barn doors



