

Uniscan OnTrack – A minimalist and multi-talented

The specialist for galleries as a supplement to existing lighting installations

Compact, flexible and easy to handle: Uniscan brings maximum quality of light to sophisticated art galleries and museums. The neutral, cylindrical shape blends into spaces of all styles, and connection via transadapter makes Uniscan compatible with many existing, dimmable lighting systems. Adaptability is a key feature of Uniscan, because every exhibition needs different light. Light distributions can be changed at any time thanks to the interchangeable lens units. The darklight lenses give the Uniscan spotlights a magical appearance. Conversion filters as accessories adapt the spectrum. Equally versatile: dimming options and control interfaces, including wireless connectivity via Casambi Bluetooth.



Uniscan OnTrack for track 220-240V



Structure and characteristics The features described here are typical of products in this range. Special ver-sions may offer additional or varying features. A comprehensive description of the features of individual products can be found on our website.

1 ERCO lenses

- Made of optical polymer Darklight lenses: narrow spot, spot, flood, wide flood or extra wide flood
- Spherolit lenses: oval flood, oval wide flood or wallwash Zoom lenses: zoom spot or zoom
- oval; continuously focusable
- Projection lenses: narrow framing or wide framing; continuously focusable

2 Lens unit

- Rotatable through 360° Polymer, white or black
- Contour spotlights with framing attachment

3 ERCO LED-module

- High-power LEDs: warm white (2700K or 3000K) or neutral white (3500K or 4000K) Collimating lens made of optical polymer

- Housing and bracket
 White (RAL9002), black or silver
 Die cast zinc or cast aluminium,

_

_

powder-coated Pivotable 0°–90° Bracket: cast aluminium/polymer; rotatable through 360° on adapter

- **5** Control gear Phase dimmable+On-board Dim,
- DALI dimmable of Casambi Bluetooth Phase dimmable + On-board Dim version: Dimming with external dimmers (trailing edge) possible and rotary control for brightness control on the luminaire on the luminaire

6 ERCO transadapter or ERCO DALI transadapter

Variants on request – Housing: 10,000 further colours Please contact your ERCO consultant.



Design and application: www.erco.com/uniscan-ontrack

Uniscan OnTrack for track 220-240V



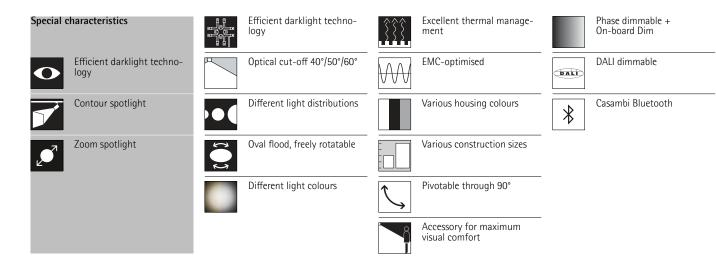
Darklight lens The Darklight lens not only creates a magical impression with just one light point. It also features precise, uniform light distributions, wide flexibility in the selection of beam characteristics and state of the art efficiency.



Contour spotlights Framing attachments enable a sharply defined light beam. In this way fascinating effects can be created with contour spotlights, where crisply illuminated pictures appear to illuminate from within.



Zoom spotlights The light beam diameter can be infinitely adjusted from spot (15°) to wide flood (65°) by simply turning the lens. Zoom spotlights are particularly suitable for illuminating areas with changing exhibits and merchandise.

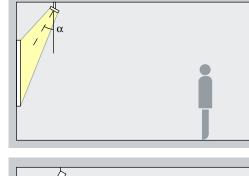


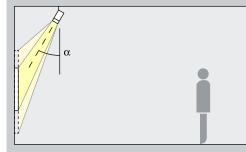
Uniscan OnTrack for track 220-240V - Luminaire arrangement

Zoom spotlights

Zoom spot, Zoom oval

Spotlights Narrow spot, Spot, Flood





Accentuation

Works of art, merchandise and architectural details are effectively accentuated with Uniscan. The ideal angle of tilt (α) for this is around 30°. The object is modelled without distorting the effect as a result of successing chadwing. result of excessive shadowing. It also prevents shadows cast by the observer.

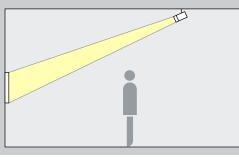
Arrangement: $\alpha = 30^{\circ}$

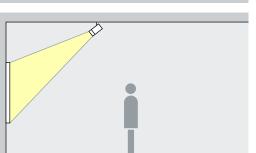
Accentuation

Zoom spotlights feature a continuously adjustable beam angle. With the spot to wide flood zoom range, smaller works of art can be accentuated effectively at an inclination angle (α) of approximately 30°. The oval zoom is suitable for linear works of art. The object is modelled without distorting the effect as a result of excessive shadowing. It also prevents shadows cast by the observer.

Arrangement: $\alpha = 30^{\circ}$

Contour spotlights Narrow framing, Wide framing





Projection

Contour spotlights generate freely adjustable, crisp-edged light beams. As a result fascinating effects can As a result fascifiating effects can be created where pictures appear to illuminate from within. Select narrow framing to accurately illuminate small exhibits from a long distance and wide framing to accurately illuminate large exhibits from a short distance.



Washlighting The ideal angle of tilt (α) for floodlighting objects with a long, square shape, e.g. pictures, sculptures or merchandise displays, is around 30°

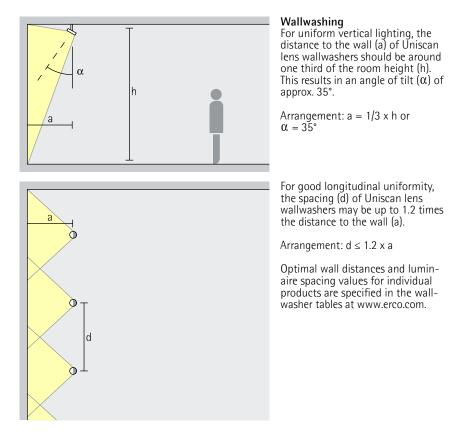
Arrangement: $\alpha = 30^{\circ}$

Floodlights

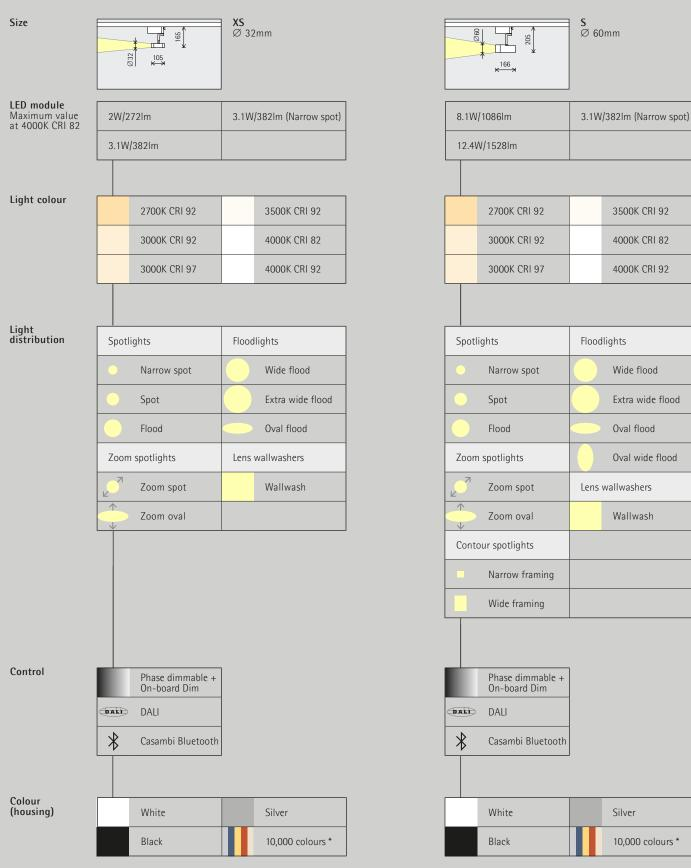
Wide flood, Extra wide flood, Oval wide flood, Oval flood

Uniscan OnTrack for track 220-240V - Luminaire arrangement

Lens wallwashers Wallwash



Uniscan OnTrack for track 220-240V



3500K CRI 92

4000K CRI 82

4000K CRI 92

Wide flood

Oval flood

Wallwash

Silver

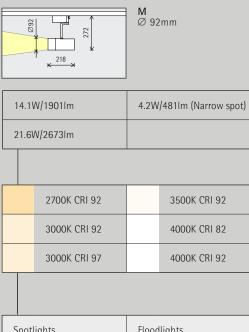
10,000 colours *


Extra wide flood

Oval wide flood

Accessory

\bigcirc	Lenses	Lens Units	\bigcirc	Snoot
\bigcirc	Filter	Honeycomb louvre		Barn doors





* available on request

Article numbers and planning data: www.erco.com/022635

Design and application: www.erco.com/uniscan-ontrack



